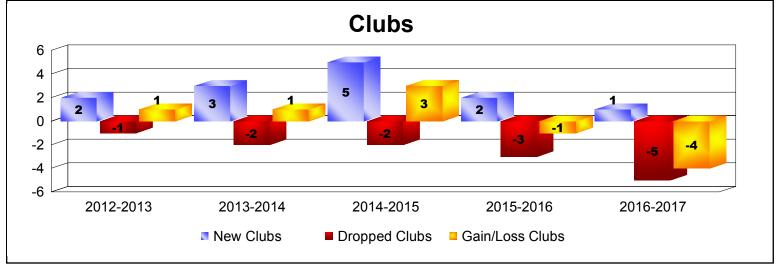
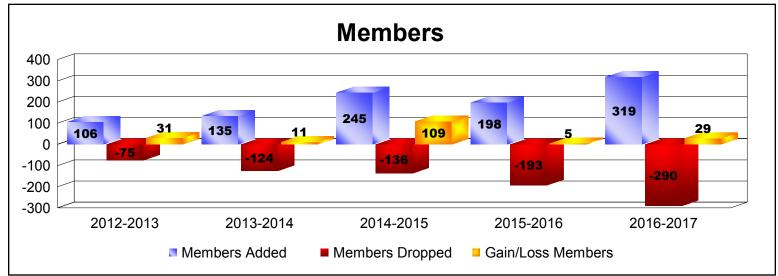
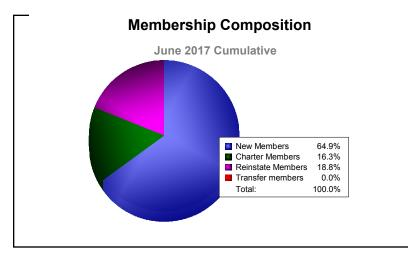
District B 9

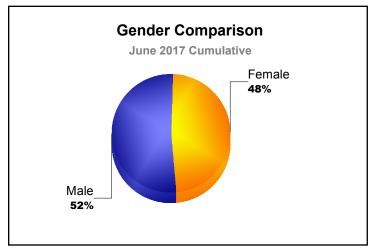
As of June 2017 Cumulative

Year	New Clubs	Dropped Clubs	Gain/ Loss Clubs	New Members	Charter Members	Reinstate Members	Transfer Members	Total Member Added	Total Members Dropped	Gain/ Loss Members
2012-2013	2	-1	1	43	43	20	0	106	-75	31
2013-2014	3	-2	1	54	67	14	0	135	-124	11
2014-2015	5	-2	3	101	120	23	1	245	-136	109
2015-2016	2	-3	-1	104	93	1	0	198	-193	5
2016-2017	1	-5	-4	207	52	60	0	319	-290	29
Average	3	-3	0	102	75	24	0	201	-164	37









MBR0065 Page 1 of 1 7/21/2017 12:53:06PM